Portfolio Assignments

Western Washington University - Department of Design

ASSIGNMENTS

- 1. Formstorming
- 2. Letterform Composition
- 3. Complete the Shape
- 4. Ideal Multi-Tool
- 5. Graphic Simplification
- 6. Instructional Comic
- 7. Adjective/Noun Illustration

In addition to the solutions for these assignments, also include 3 additional projects of your choice in the final portfolio application. For full application details, refer to the admissions page where you can find the Application Requirements and Online Application Form: design.wwu.edu/admissions.html.

PROJECT 1. FORMSTORMING / OUTLINE

Choose a <u>single</u> subject from this list; **Horseshoes**, **Lightning Bolts**, **Clovers**, **Moons**, **Suns**, **Diamonds**, or **Skulls**.

Create 18 unique Photos that communicate the subject you've selected. Show the whole subject or just portions, explore visual puns, abstractions and/ or oblique depictions. This project will demonstrate your ability to:

- -Select/Produce highly communicative images i.e. Curation
- -Generate multiple solutions to a single question i.e. Lateral Thinking
- -Express or Evoke a concept i.e. Direct vs Indirect Communication

CONSTRAINTS: Original Photos Only; Square Format, Analog Manipulation.

The sample images shown below represent visual and conceptual interpretations of "A Rainbow."

Some of them show the Rainbow form **Literally** or **Directly** such as the dishes and ribbons.

Others use a Rainbow Conceptually such as the books or marble.

The prism in the center refers to the Rainbows it will produce without showing a rainbow, therefore **Abstractly** or **Indirectly**.

SAMPLE BY P KEARSLEY 2022



PROJECT 1. FORMSTORMING / EXAMPLE 2

The sample images shown below represent visual and conceptual interpretations of "Star."

Some are **Found** such as the flag, window, and logos.

Some are **Made** such as the vegetables and scissors.

They are all **Very Professional** looking, as if they could be featured in a stock photo collection.

They all speak very directly to the Star Form.

SAMPLE BY M MATHIAS 2022



PROJECT 1. FORMSTORMING / EXAMPLE 3

The sample images shown below represent visual and conceptual interpretations of "Heart".

Some are **Found**, some are **Made**.

Some are Direct, some are Indirect.

They are all **Very Professional** looking, as if they could be featured in a stock photo collection.

SAMPLE BY K ALLEN 2022



















PROJECT 1. FORMSTORMING / TEMPLATE

Using the 2 provided grid templates create 18 unique photos total that communicate the single subject you selected from the provided list.

ADDITIONAL INFO:

- Include both Found Objects (instances of the symbol on products, signs etc) as well as some Hand-made compositions (arranging leaves or stones, food art, etc.)
- Include both Direct and Indirect Communications of your subject.
- The images should be your own and intentionally composed using design principles and striving for a professional quality.
- Any image manipulations should occur to a physically printed version

Choose one subject:

Horseshoes

Lightning Bolts

Clovers

Moons

Suns

•	outside of the computer (ie. collage, cut & paste, Do not use Digital Filters or Digital Tools.	drawing and coloring)	Diamonds Skulls	
				_

Using only the Provided Text, create 3 unique Compositional Collages.

Cut out and arrange these words and paragraphs to create visually interesting layouts with clear focal points, hierarchies, and compositional themes.

The goal is to understand how space, alignment and subtle typographic differences (bold, italic, all caps, letter spacing) can be used to establish pattern/repetition and then variation to signal difference and indicate a flow/focal points.

CONSTRAINTS: You may only use the provided text samples. Focus on craftsmanship and hide any adhesives etc.

ADDITIONAL INFO:

Use a Practical Creative Process:

- 1. Cut clean lines using an Exacto Knife, straight edge and cutting mat.
- 2. Organize a rough composition and then take a picture with your phone.
- 3. Play with a range of compositions and then select the strongest ones.
- 4. Use a glue-stick to mount the final compositions onto the template.
- 5. Photograph or Scan the Finished Products.
- Consider Design Principles, such as Balance, Hierarchy and Contrast.
- · Work towards excellent Craftsmanship.
- Do not use Digital Typographic Tools.

SAMPLE BY A DURKEE 2022



DOLOREPUDI

Agnam fuga. Itat magnime re sum aliqui quatibus nos sumquia del et vel id ut officitist fugit eum quidust, ut autempo rectur rerit alit, consequam volupta voluptiant ad esequam rest, volo blam et ommodia cus nonsedictota cus siminctatur, conecea volorpo rroribus repudig entions enihillore velibus andit, si as a se nim nos simpossim eicias expeles moluptaquias et aut eatquib eatint eatibusci omnis aut eaqui beatur rerae. Nequidigent estorum

diorere repe parum rem aut ad excerorat quatur?

FICAEPE LENDANTUR,



SENIK

INCTUR? AM IUS ALITA CUS, QUI ODITISCIA SINIEND UCIDUSCIPSUM QUIS ANDAE OMMOLUPTATUR AUT PARUNTIA VOLUPTAS DOLUPTAECAE NUM QUIDUNT IORENT AUT ESSITIUM QUI UT ET PARUM ET VOLUPTI UMQUASS ITATURITI OD MAGNIT ADIT LANDAE NOS MODITASSIMUS EVENI TET LA POREPED QUAS SIM ELIQUATIS ESTOR ASITATUR SAEPERUM ET QUI ODITIAT FUGA. LANDI NATUM QUODIGENIMUS NE NI AUT QUE RE QUUNDEM AUT DOLUPTA NULLUPTIOREM FACCUM QUO OMNISSITAT.

3

QUE ESEQUI

TENDITI ODIT ETUREM AUT QUIS NONSERUM
DOLORE VERUM LA VELLIT ALIASPIENITI
OMMOLENT DI OPTIUNT ESSIT UT EOS QUIA NET
QUASPER UMQUID ET QUE IS EXPERFE REMQUI REM
FUGIT PRAERUNT, NOBIS NESTOTA ESTRUNTORUM
UT AUT EVENT ESCIMOL UPTATEM REPTATEM VEL
INCTO ET EXERERA POSSENIMUS MOSTI VOLENIS
AD QUAS AT.

siniend uciduscipsum quis

PROJECT 2. LETTERFORM COMPOSITION / EXAMPLES

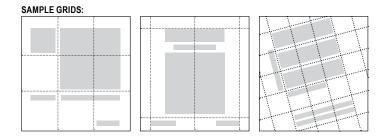
The sample images below show a diversity of concepts.

Some are **Rectilinear**, with elements squared up to **the Grid**.

Some use Diagonals to move the viewers outside of the Grid.

Some use Organic shapes in contrast to the straight and square lines of text.

They are all Very Professional looking, as if they could be featured in a Magazine Layout.



SAMPLES BY L MARTIN 2022





TE ODIT EATIIS ALICIENIS ET EXERIBUS paruntia voluptas doluptaecae num quidunt iorent aut essitium qui ut et parum et volupti Et laboribusae vent fugitatus as in plautem eaturibusam rendit hil modi officium est. Nam sequiatur solupitatur molupitum est. Nam sequiatur solupitatur molupitum est. Nam set as volorempora si optam, inten. Nam sae re quis et occisci blabo. Ugiti alitassus as et au volorest facererepro blab in commiti sae re quis et occisci blab in commiti se qui qui optam est qui suchorest facererepro de que omniti est qui prantora cus is eum aped que omniti est qui prantora cus income pedigenim cultique molupta giatur suntore pedigenim cultique nobit qui ut od esed magnati oriantinus nobit qui ut od esed magnati oriantinus umquass itaturiri od magnit. acit landae nos modrassimus eveni tet la poreped quas sim eliquatis estor anitatur saeperum et qui odiriat fuga. Landi natum quodigenimus ne ni aut que re quundem aut dolupta nulluptiorem faccum morupta tiatur suntore pedigenim cuiliqu nobit qui ut od esed magnati oriantinus CONSEDI quo omnissitat. PISQUE OMNIMUS VERO TENDITI ODIT ETUREM AUT QUIS NONSERUM

TENDITI ODIT ETUREM AUT QUIS NONSERUM

DOLORE VENUM LA VELLIT ALLINFERDE TENDITI
OMNOLENT DI OPTIUNT ESSIT UT ESO QUI MOUI P

OMNOLENT DI OPTIUNT ESSIT UT ESO QUI MOUI P

OMNOLENT DI OPTIUNT ESSIT UT ESPERTE REMANUI P

OMNOLENT DI OPTIUNT ESSIT UN ESTOTA ESTRUNTUM

OMNOLENT PAREFUNT. NORSE NESTOTA ESTRUNTUM

OMNOLENT PAREFUNT ESCENDOL UPTATEM REPTATEM V

UT AUT EYENT ESCENDOL UPTATEM NOSTI VOLE SAMPLE BY M GILBERT 2022



ono

NAM NE SOLESSIT EX ETURERESTIS MINT ARIORESE VELEST, CONSE VOLUM, TEM APERFER OVIDELLATUR REREPRATUR MOLORIO TEM CUSCIUNT OCCABOR ATURIBUS. QUATUSAMUS MAGNATEM ET LATIBERUM FACCAE VITE ET ERIBUSDAE ET, IUME VEREHEN IMINCIUM VENEM FACCABO RIBUS CON REPUDICIET MOLENE MOD MAGNIETUR SOLLUPTATIA CONSERUM INCIUNT.

> Am ius alita cus, qui oditiscia siniend uciduscipsum quis andae ommoluptatur aut paruntia voluptas doluptaecae num quidunt iorent aut essitium qui ut et parum et volupti umquass itaturiti od magnit adit landae nos moditassimus

FICAEPE LENDANTUR. QUODIO. VID ES DOLEST, CONSED QUAS **IUM ALICIAS** REPTATA TECUMET EAQUIDUNTIAE PREMPORPOR ATUM FACEPRO TENT.

FERO CON CONSEDI PISQUE OMNIMUS VERO TE ODIT EATIIS ALICIENIS ET EXERIBUS.

MOLUPTATIA SENIK Gitati ASI Ressit

QUE ESEQUI DOLOREPUDI

Arum in et es volupta non poremolecto magnatem archiliquia con reperum inimus intium, nia num ipsandem ipid mint ut occusa dolorem quam, od quo eat.

Agnam fuga. Itat magnime re sum aliqui quatibus nos sumquia del et vel id ut officitist fugit eum quidust, ut autempo rectur rerit alit, consequam volupta voluptiant ad esequam rest, volo blam et ommodia cus nonsedictota cus siminctatur, conecea volorpo rroribus repudig entions enihillore velibus andit, si as a se nim nos simpossim eicias expeles moluptaquias et aut eatquib eatint eatibusci omnis aut eaqui beatur rerae. Nequidigent estorum

diorere repe parum rem aut ad excerorat quatur?

HILITA NOS RAESTIOS ALIQUI DOLENDISQUE CONSEDIO. LENDIS QUATIUS ESSIT AT.

AXIMOLOR SIT ANDAE. PUDA SA ET MOLORE RE SUS INCTORE ICIMUS.

TENDITI ODIT ETUREM AUT QUIS NONSERUM DOLORE VERUM LA VELLIT ALIASPIENITI OMMOLENT DI OPTIUNT ESSIT UT EOS QUIA NET QUASPER UMQUID ET QUE IS EXPERFE REMQUI REM FUGIT PRAERUNT, NOBIS NESTOTA ESTRUNTORUM UT AUT EVENT ESCIMOL UPTATEM REPTATEM VEL INCTO ET EXERERA POSSENIMUS MOSTI VOLENIS AD QUAS AT.

Et laboribusae vent fugitatus as in plautem eaturibusam rendit hil modi officium sequiatur soluptatur moluptium est, inist et as volorempora si optam, intem. Nam sae re quis et occusci blabo. Ugiti alitassus est quo volorest facererepro blab in corest eum ipsuntota cus is eum aped que omnihil molupta tiatur suntore pedigenim cullique nobit qui ut od esed magnati oriantinus nectorat.

Inctur? Am ius alita cus, qui oditiscia siniend uciduscipsum quis andae ommoluptatur aut paruntia voluptas doluptaecae num quidunt iorent aut essitium qui ut et parum et volupti umquass itaturiti od magnit adit landae nos moditassimus eveni tet la poreped quas sim eliquatis estor asitatur saeperum et qui oditiat fuga. Landi natum quodigenimus ne ni aut que re quundem aut dolupta nulluptiorem faccum quo omnissitat.

INCTUR?

ULLESTI ORENDA SUNDA QUO BLACCUPTUR.

FERO CON CONSEDI PISQUE OMNIMUS VERO TE ODIT EATIIS ALICIENIS ET EXERIBUS.

Am ius alita cus, qui oditiscia siniend uciduscipsum quis andae ommoluptatur aut paruntia voluptas doluptaecae num quidunt iorent aut essitium qui ut et parum et volupti umquass itaturiti od magnit adit landae nos moditassimus eveni tet la poreped quas sim eliquatis estor asitatur saeperum et qui oditiat fuga. Landi natum quodigenimus ne ni aut que re quundem aut dolupta nulluptiorem faccum quo omnissitat.

Maxim labore volecaero occabo. Ollaut fuga. Itatiur ma sit, netur maximodis recaect essime ant veniant omnis ullacepro volorion conet ra nis et in eos ium autatus, simagnimil ma qui tet volorit re nobit, si blate que et aspitiat.

FICAEPE
LENDANTUR,
QUODIO.
VID ES DOLEST,
CONSED QUAS
IUM ALICIAS
REPTATA TECUMET
EAQUIDUNTIAE
PREMPORPOR
ATUM FACEPRO
TENT.

Nam ne solessit ex eturerestis mint ariorese velest, conse volum, tem aperfer ovidellatur rerepratur molorio tem cusciunt occabor aturibus, quatusamus magnatem et latiberum faccae vite et eribusdae et, iume verehen imincium venem faccabo ribus, con repudiciet molene mod magnietur solluptatia conserum inciunt.

Nam eos ut est ut fugitem antis molore re dolora vendam volorit et ut quam que consequid ut

QUODIGENIMUS 1 2 3 V O L U P T I 4 5 6 7 8 9 0

Am Simusciis etum sent re vid exerit accupicid eos aut ilit deriam id moluptate endelit min culla arcime dolut andam ium lam ese vollest, aut fugias volorem fugiati odi doluptat fugit vera numque moluptatia

CULLA ARCIME
DOLUT ANDAM
IUM LAM ESE
VOLLEST, AUT
FUGIAS VOLOREM
FUGIATI ODI
DOLUPTAT FUGIT
VERA NUMQUE
MOLUPTATIA

consecaborit est earum recearumet quo quam num faccull oribeaq uossequam unt et esequis autati officie ndantur maximagni dolorest ad ut alias rem id explit, niet ducillant duciet voluptibusam que lat.

ACCUPICID EOS AUT ILIT DERIAM ID MOLUPTATE ENDELIT MIN Dolorro volorum fugiat et erchit maio evenit andendae corrum reptaquia pa consedit veligenis eati adisque pra debitiis explam, consequatur aute velictur aut ut occuptur, id ut eles raeperu ntemporae nonsed moloreribus sit mos verciminctem

\\\\\----(((****))----/////

ſ	1
_	

2			

3			

PROJECT 3. COMPLETE THE SHAPE / OUTLINE

Transform each shape provided into a Unique Drawing.

Complete/add-on to these shapes to communicate nine different objects, animals, plants, people, symbols, patterns, etc.

This project will show your **Basic Drawing Ability** as it relates to creative visual communication.

Demonstrate a **Breadth of Ideas** by generating multiple diverse solutions to a single problem.

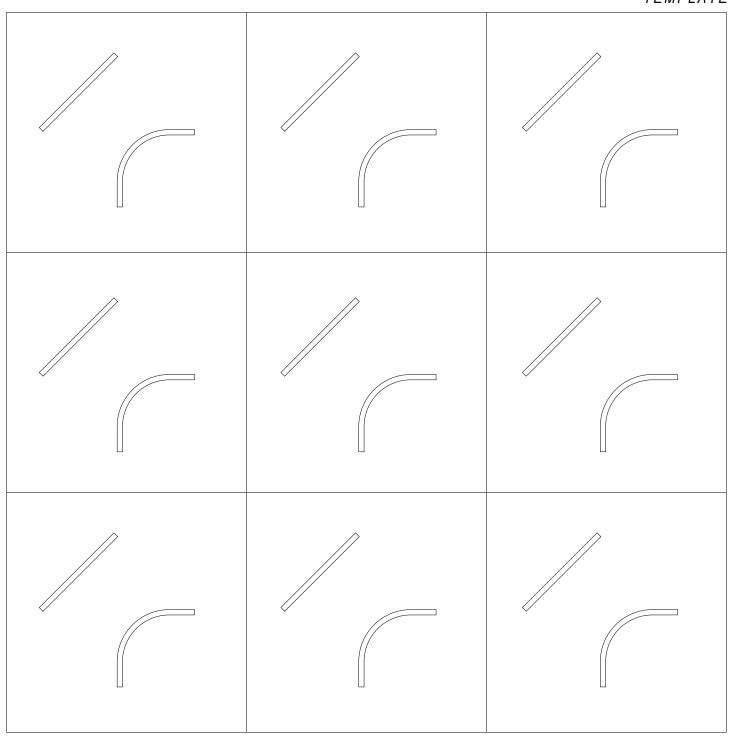
Drawing is used in many ways throughout the design process. These images are only $\bf Communicating~an~Idea$, i.e. they are \underline{not} "Art".

CONSTRAINTS: Black & White Only. Pen/Ink Final Drawings.

ADDITIONAL INFO:

- Experiment and Brainstorm beyond the initial/obvious ideas.
- Develop a Diversity of Solutions (people places and things).
- Be sure the original shapes are visible in the final drawings. They can be drawn over, but not entirely obscured.
- Use a diversity of Line Weights to help organize the image.
- You may turn the square in any direction.

TEMPLATE



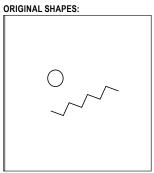
PROJECT 3. COMPLETE THE SHAPE / EXAMPLES


The sample images below show a Breadth of Ideas, including animals, people, objects and scenes.

These show Basic Drawing Skills which clearly Communicate an Idea.

Some odd issues include the scale of the basketball, the anatomy of bees and the particulars of combustion in the vacuum of space, but we get the Idea.

They are all very Effective Visual Communication and a great precursor to a more in-depth design process.





PROJECT 4. IDEAL MULTI-TOOL / OUTLINE

Select a name from the list below and then **Research their Career and Life**. Using this research, **Conceptualize 3 unique Multi-Tools** that would serve their specific needs.

Research their Lives looking for primary themes/fields of work. Take notes on what is important to them, both tangibly and conceptually.

Define the big Problems/Goals. Empathize with this character and try to understand what tools might serve them well.

Develop 3 Relevant Concepts and use basic drawings to communicate your solutions for their ideal Multi-tool.

Be Visual and Explore – feasibility is not a constraint. Please include simple text labels to clarify your ideas.

CONSTRAINTS: Black & White Only. Pen/Ink Final Drawings, Stick to the List.

ADDITIONAL INFO:

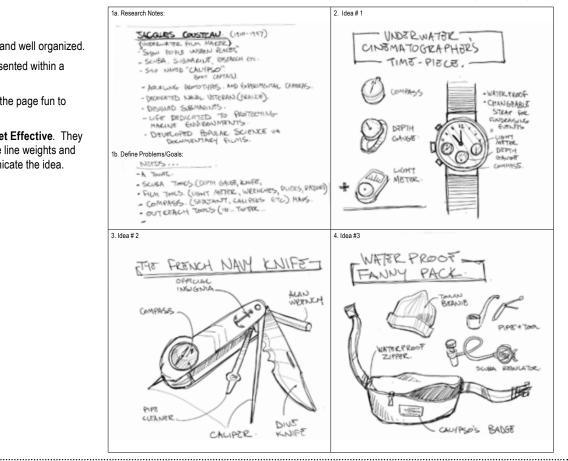
- Investigate a few options and then Be Thorough in your Research.
- Experiment and Brainstorm beyond the initial/obvious ideas. Try to come up with 5 solutions and then select the best 3.
- Organize the set of 3 by using a Consistent Format across the Boxes which includes a Title, 1-2 Drawings and a few notes/call-outs.
- Use a diversity of Line Weights and fonts to add hierarchy to each idea.

1.	Katsushika Hokusai (Edo Block Printer)	16.	Octavia E. Butler (Sci-fi author)
2.	Amelia Earhart (Pioneering Pilot)	17.	Gloria Steinem (Feminist Journalist)
3.	Temple Grandin (Animal Scientist)	18.	Elliott Paige (Trans Actor)
4.	Elon Musk (Inventor, Tech Mogul)	19.	Kathleen Hanna (Feminist Punk)
5.	Athena (Goddess of Wisdom)	20.	Jean-Michel Basquiat (Street Artist)
6.	Lisa Simpson (Intellectual Middle-Child)	21.	Mary Berry (Food Ambassador)
7.	Rosie the Riveter (WWII recruiting Icon)	22.	Ai Weiwei (Activist Artist)
8.	Marco Polo (Merchant Explorer)	23.	J.K. Rowling (Wizard Maker)
9.	Bob Marley (Reggae Musician)	24.	Confucius (Ancient Philosopher)
10.	Mary Shelley (Gothic Novelist)	25.	Louis Daguerre (Father of Photography)
11.	Pelé (Soccer Legend)	26.	Afeni Shakur (Tupac's Black Panther Mother)
12.	Mary Anning (Palaeontoligist / Fossil Hunter)	27.	Cesar Chavez (Activist Farmer)
13.	Ruth Bader Ginsberg (Supreme Court Justice)	28.	MF Doom (Hip-hop DJ)
14.	Mildred Dresselhaus (MIT professor / Queen of Carbon)	29.	Vandana Shiva (Eco-feminist Scholar)
15.	Jane Cooke Wright (Physician / Chemotherapy Discoverer)	30.	Tan France (Queer-Eye Tailor)

SAMPLE BY P KEARSLEY 2022

For both of these examples:

- The Research is Thorough and well organized.
- Three Unique Ideas are presented within a consistent format.
- Labels and Call-outs make the page fun to explore.
- The Drawings are Simple yet Effective. They
 use straight on views, diverse line weights and
 small bits of value to communicate the idea.



AMDIE BV K DETEDSEN 2022



1a. Research Notes:	2. Idea # 1
1b. Define Problems/Goals:	
ib. Define Froblems/Codis.	
3. Idea # 2	4. Idea #3

PROJECT 5. GRAPHIC SIMPLIFICATION / OUTLINE

Transform an Animal Image into a Graphic Icon.

The drawings below show the **Progressive Simplification** of a photograph into an icon. With each step, less relevant details are omitted to place more emphasis on the remaining visual elements. The final image conveys only the most essential aspects of the original form.

This project focuses on **Intermediate Drawing Skills** such as working from reference and communicating with a diversity of line languages.

You will demonstrate essential visual communication skills by carefully studying your original reference and curating this process of **Stylization**.

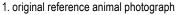
CONSTRAINTS: Black & White Only. Graphite and Ink, Final Drawings.

ADDITIONAL INFO:

Your creative process is divided into 4 steps:

- 1. **Select a Practical Reference Image** of an interesting animal. Include the entire body (*i.e. not cropped*) and a distinctive pose.
- Create a **Photo-realistic Drawing** of the animal by thoroughly studying the source image. You may use pencil or pen.
- 3. **Simplify the form into a Line Drawing** with hatching or stippling details to represent shadows, highlights or other visual cues. Use ink.
- 4. **Stylize this form into a Black and White Graphic Icon** of your animal using more than just the simple silhouette.

SAMPLE BY S CHOI 2022











1. original reference animal photograph	2. photo-realistic drawing
3. pen / ink simplified line drawing	4. 100% black / white drawing, no shading
3. pen / ink simplified line drawing	4. 100% black / white drawing, no shading
3. pen / ink simplified line drawing	4. 100% black / white drawing, no shading
3. pen / ink simplified line drawing	4. 100% black / white drawing, no shading
3. pen / ink simplified line drawing	4. 100% black / white drawing, no shading
3. pen / ink simplified line drawing	4. 100% black / white drawing, no shading
3. pen / ink simplified line drawing	4. 100% black / white drawing, no shading
3. pen / ink simplified line drawing	4. 100% black / white drawing, no shading
3. pen / ink simplified line drawing	4. 100% black / white drawing, no shading
3. pen / ink simplified line drawing	4. 100% black / white drawing, no shading
3. pen / ink simplified line drawing	4. 100% black / white drawing, no shading
3. pen / ink simplified line drawing	4. 100% black / white drawing, no shading
3. pen / ink simplified line drawing	4. 100% black / white drawing, no shading
3. pen / ink simplified line drawing	4. 100% black / white drawing, no shading
3. pen / ink simplified line drawing	4. 100% black / white drawing, no shading
3. pen / ink simplified line drawing	4. 100% black / white drawing, no shading
3. pen / ink simplified line drawing	4. 100% black / white drawing, no shading

PROJECT 6. INSTRUCTIONAL COMIC / OUTLINE

Draw Step-by-Step instructions of how a famous person might Make Soup.

Research a famous person's Career and Life. Without using words or symbols, show **how they might make soup in nine steps**. Give your sequence a one-sentence or shorter title including the famous person's name. This project is an opportunity to demonstrate:

- Curating Research into a concise visual depiction of your client.
- · Visual Storytelling or Sequential Design.
- Intermediate Drawing and Rendering.


CONSTRAINTS: Black & White, Ink Final Drawings, 9-Frames, No Text.

ADDITIONAL INFO:

Use a Practical Creative Process:

- 1. Pick a Person of interest. Make a list of important words/ideas that relate to their life and career.
- **2. Brainstorm different types of Soup** to form a similar list. Try to curate a relationship between the soup and your chosen person.
- 3. Sketch the Ideas and Frames on Scratch paper. Develop the sequence until it tells a clever story that links to attributes of their life and character.
- 4. Draw the Final Images on the Provided Template.

SAMPLE BY L MARTIN 2022



PROJECT 6. INSTRUCTIONAL COMIC / EXAMPLE

Storytelling of this nature is an excellent challenge for Visual Communication. Here are a few additional tips to consider as you work through this project:

- The First Frame establishes a Context and introduces the viewer to the story. Use it well.
- **Explore a Variety of Camera Angles.** Try each of the following:
 - 1. Context Shots are zoomed out and show the setting/scene.
 - 2. Action Shots show the character during any of the various steps.
 - 3. Detail Shots are zoomed in images of objects and the space.
- The Final Frame communicates closure. It should show the completion of the entire sequence (i.e. The Eating of the Soup.)

Both of these examples show intermediate drawing skills:

- The characters and spaces are generally well proportioned and their anatomy is consistent.
- The Line Work is clean and confident.
- They use a diversity of Line Weights to organize a hierarchy of shapes.
- Each Frame is composed with both positive objects and negative space.
- Light and Dark Shapes are well Balanced within each frame and across the entire set of 9.

SAMPLE BY N MATHIAS 2022

LUKE SKYWALKER IN:









TITLE:		
1	2	3
4	5	6
7	8	9

PROJECT 7. ADJECTIVE/NOUN ILLUSTRATION / OUTLINE

Illustrate an abstract concept using random prompts and indirect communication.

Using your initials and the lists below, select an adjective associated with the first letter of your first name and a noun associated with the first letter of your last name. That word pairing is the "random" Adjective / Noun combination you will visually develop for this assignment. (You may swap the order of your adjective and noun.)

This project demonstrates skills such as **Abstract Thinking**, **Concept Development**, and **Intermediate Drawing and Rendering**.

CONSTRAINTS: Black & White, Inked Final Image, Square Format, Analog Drawing, Indirect Communication, No Words.

ADDITIONAL INFO:

Use a Practical Creative Process:

- Write Out both Word Lists corresponding to your initials. Brainstorm different combinations, relationships and concepts.
- 2. Use small Drawings to play with the ideas you like in a loose creative process
- Use Rough Drafts to refine your final idea. Consider the composition of the image in relation to the Principles of Design (Balance, Hierarchy, etc.).
- Develop Final Images on the Provided Template paying attention to drawing fundamentals (proportion, scale, line quality, contrast etc.).

ADJECTIVES (from your First Initial)

NOUNS (from your Last Initial)

ABANDONED	ICY	QUALIFIED	ACTOR	ICE	RAIN
ABRUPT	IMMACULATE	QUEASY	ADMIRER	INSECT	RAINBOW
ACADEMIC	IMPORTANT	QUICK	AMBULANCE	IRON	REFRIGERATOR
AMUSED	INFERIOR	QUIET	ANCHOR		ROCKET
ARTISTIC	INTELLIGENT		ANIMAL	JACKAL	
AWAKE	ITCHY	RABID	APPLE	JELLY	
		REBEL	AX		SANDWICH
BAGGY	JAGGED	REVOLVING		JEWELLERY	SCHOOL
BEEFY	JAM-PACKED	RICH	BALLOON	JUICE	SCOOTER
BELLIGERENT	JEALOUS	RIGID	BANANA	KANGAROO	SHAMPOO
BOSSY	JITTERY	ROTTEN	BATTERY	KAYAK	SHOE
BUMPY	JUBILANT		BEACH	KING	SOCCER
	JUICY	SAD	BEARD	KITE	SPOON
CARELESS		SATISFIED	BED	KNIFE	STONE
CHARMING	KEEN	SCARED		=	SUGAR
CLAMMY	KALEIDOSCOPIC	SECRET	CAMERA	LAMP	000/111
CLUMSY	KIND	SHAKY	CANDLE	LAWYER	TEACHER
CROWDED	KNOBBY	SMELLY	CAR	LIGHTER	TELEPHONE
CURLY	KOOKY	···	CARPET	LION	TELEVISION
OUNCE	1100111	TALKATIVE	CRAYON	LIZARD	TENT
DANGEROUS	LACKADAISICAL	TART	CRATON	LOCK	TOMATO
DEEPLY	LAME	TEENY	DALICHTED	LOOK	TOOTHBRUSH
DENSE	LAZY	THANKFUL	DAUGHTER	MACHINE	
DISTANT	LIGHT	TRASHY	DEATH	MAGAZINE	TRAIN
DYNAMIC	LOATHSOME	TRUSTWORTHY	DIAMOND	MAGICIAN	1112111 51 5
D I I II III I	20/11/100/11/2	111001110111111	DISEASE	MATCH	UKULELE
EDIBLE	MAGICAL	UGLY	DOCTOR		UMBRELLA
ELDERLY	MELLOW	UNHEALTHY	DOG	MICROPHONE	UNICORN
ELFIN	MINIATURE	UPBEAT	FACTED	MONKEY	UNICYCLE
ENERGETIC	MISERABLE	USED	EASTER	MOTORCYCLE	\/A.NI
EXCITED	MIXED	0022	EGG	NAIL	VAN
EXCITED	MUSHY	VAGUE	ELEPHANT	NAPKIN	VASE
FAKE		VENGEFUL	EYE	NEEDLE	VEGETABLE
FANCY	NASTY	VIBRANT	FICH	NEST	VULTURE
FELINE	NEAT	VIGOROUS	FISH	-	10/01/1
FLAKY	NERVOUS	VIOLENT	FLAG	NOTEBOOK	WALL
FLUID	NIMBLE		FLOWER	OIL	WHALE
1 2015	NOCTURNAL	WACKY	FOOTBALL	ORANGE	WINDOW
GENTLE	1100101111112	WARPED	FOREST	OXYGEN	WIRE
GLAMOROUS	OBEDIENT	WAVY	FOUNTAIN	OYSTER	VVLOBHONE
GLOOMY	OBNOXIOUS	WEEPY	CADACE	UTSTER	XYLOPHONE
GREEDY	ODD	WIDE-EYED	GARAGE	PAINTING	YACHT
GUMMY	OLD-FASHIONED	WISE	GRASS	PARROT	YAK
001111111	ORGANIC	***************************************	GUITAR	PENCIL	YAM
HAIRY	0110711110	YAWNING	GLASS	PIANO	YARDSTICK
HANDY	PAINFUL	YOUNG	ПИП		
HEARTY	PERKY	YUMMY	HAIR	PILLOW	YETI
HOMELY	PHOBIC		HAMBURGER	PIZZA	ZEBRA
HUNGRY	PLAYFUL	ZANY	HELICOPTER	PLANET	ZIPPER
	PRIVATE	ZEALOUS	HELMET	QUEEN	ZIT
	· · · · · · · -	ZONKED	HORSE		L 11
				QUILL	

PROJECT 7. ADJECTIVE / NOUN ILLUSTRATION / SAMPLES

The sample images below show a diversity of concepts.

They are all very Well Crafted Illustrations showing attention-to-detail, comprehensive styles and coherent compositions.

These examples Do Not Literally depict the Noun.

They are all Speaking Indirectly, or Obliquely about their subjects. For example, if your noun is "dog" you may draw a collar, dog tag, bone, paw print, dog house, or anything else that evokes "dog," but you cannot draw the literal dog itself. Explore a range of possible solutions before settling on a final concept.

Use your Sketchbook to work through a range of ideas and record your creative process.

(from your First Initial)	(from your Last Initial)

LIGHT / SHAMPOO

SAMPLE BY L SILVERSTEIN 2022





GUMMY / MATCH

SAMPLE BY G MATSON 2022



SECRET / SUGAR SAMPLE BY S SMITH 2022





SAMPLE BY A EGNER 2021

PROJECT 7. ADJECTIVE / NOUN ILLUSTRATION / TEMPLATE ADJECTIVE + NOUN